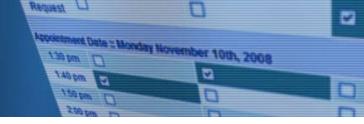
Scheduling Parent Teacher Appointments
Can be Easy for Everyone!

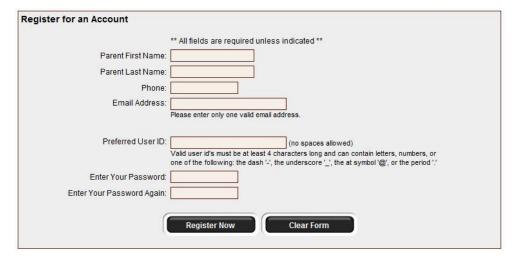


Parent/Teacher Conference Scheduling

http://crs.schoolappointments.com

Parent Registration

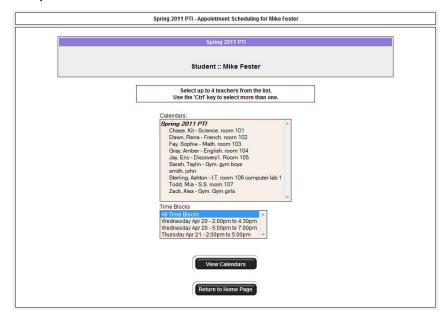
Parents click on the "Register" tab and fill in the registration form to create an account.



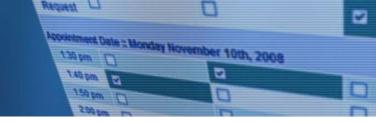
Once parents have successfully registered, they will be logged into the system and can register their students.

Parent Appointment Scheduling

Parents can schedule appointments for any student that they have added to the system by clicking on the "Appointments" button beside the student's name. The parent is then taken to a page where they can select the teachers with whom they wish to meet. Multiple teachers can be selected by using the "Ctrl" key on a PC keyboard or the "Command" key on a Macintosh keyboard.

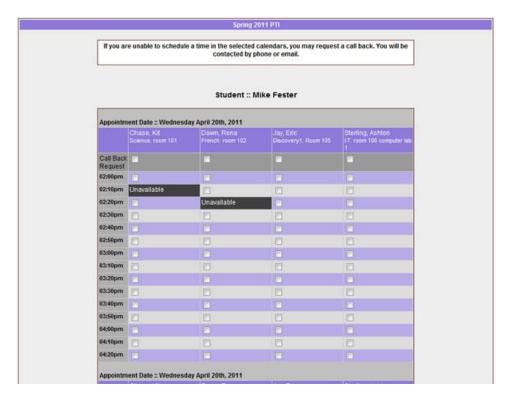


Scheduling Parent Teacher Appointments
Can be Easy for Everyone!



Teacher Appointment Calendars

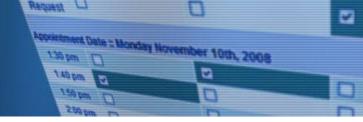
Next, parents are shown the calendars of the selected teachers.



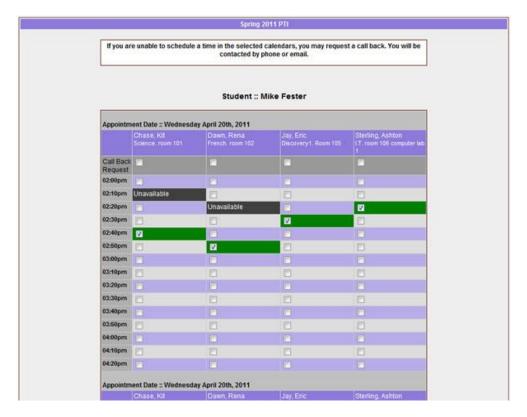
The calendar above displays the appointment calendar for four teachers and shows various appointment times that are unavailable for booking.

Parents can select appointment times by simply clicking the checkboxes or by clicking in the time block beside the check box. Once an appointment time has been selected it will change to green.

Scheduling Parent Teacher Appointments
Can be Easy for Everyone!



Teacher Appointment Calendars with Appointments Selected



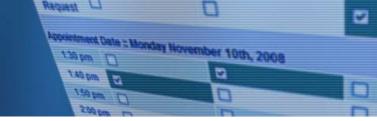
Only one ten-minute appointment is available per student. Additionally, Mr. Lansing, our principal, and Mr. Pederson, our assistant principal, are also available for appointments.

Appointments Booked Successfully

Once the appointments are booked the screen will display the list of appointments for the student.

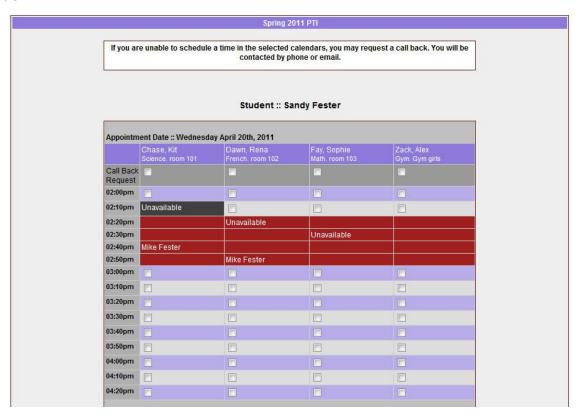


Scheduling Parent Teacher Appointments
Can be Easy for Everyone!



Parents with More Than One Student

If a parent has more than one student at your school the teacher appointment calendars will have an additional feature displayed when the second (or third, etc.) student bookings are made.



This calendar displays the appointment times for four teachers and shows "Unavailable" appointment times and there is a region that cannot be booked as these times have been scheduled already for another student, "Mike", and this parent is already busy at these times. Only if a sibling has an appointment booked, will the student's name be displayed for a parent, thus making it easier to book adjacent appointments.

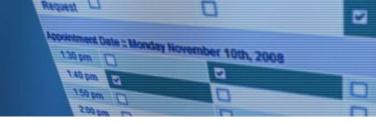
Printing Parent Appointment Schedule

From the home page it is possible for parents to generate a PDF document with the list of their appointments. By clicking on the "Print Appointments" button a window will pop-up asking the parent what they wish to do with the document.

In Internet Explorer it is recommended that people click the "Save" button, save the file and then click "Open" to view the file. IE sometimes has a problem downloading and opening PDF documents that are generated from web sites.

Click "Open" after the download is complete to view the PDF.

Scheduling Parent Teacher Appointments
Can be Easy for Everyone!



Parent Schedule PDF

If the parent has done well with their scheduling they will have a nice set of consecutive appointments. The generated PDF will list the appointment times, the student and the teacher with whom the appointment is booked.

Smallville High Spring 2009 Parent Teacher Appointments		John Smith	
Spring 2009 Farent Teacher Appointments John Smith			iii Siiiidi
Date and Time	Student	Teacher	
April 30 @ 03:10pm	Bob Smith	M. Cantaloupe	
April 30 @ 03:20pm	Bob Smith	M. Orange	
April 30 @ 03:30pm	Jane Smith	G.S. Apple	
April 30 @ 03:40pm	Jane Smith	T. Banana	
April 30 @ 03:50pm	Jane Smith	C. Grape	
April 30 @ 04:00pm	Bob Smith	C. Grape	
April 30 @ 04:10pm	Bob Smith	R.D. Apple	